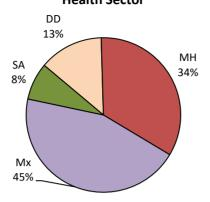
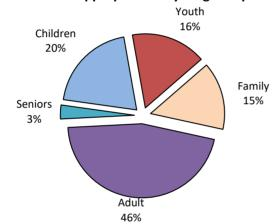
## CCMHB PY22 Appropriation by Community Mental Health Sector



# Appropriation by Sector/Diagnosis Type: Developmental Disabilities - 13% Mental Health - 34% Substance Use Disorders - 8% Multiple Diagnoses - 45%

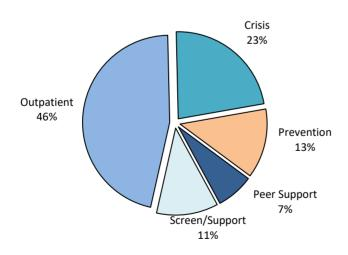
## **CCMHB PY22 Appropriation by Target Population**



# Appropriation by Age Range of Target Population: Children - 20% Youth - 16%

Adult - 46% Seniors - 3% Families - 15%

### **CCMHB PY22 Appropriation by Type of Service**



## Appropriation by

# Type of Service:

Crisis - 23%
Prevention - 13%
Peer Support - 7%
Screening/Support - 11%
Outpatient - 46%